Tanaka^{*}

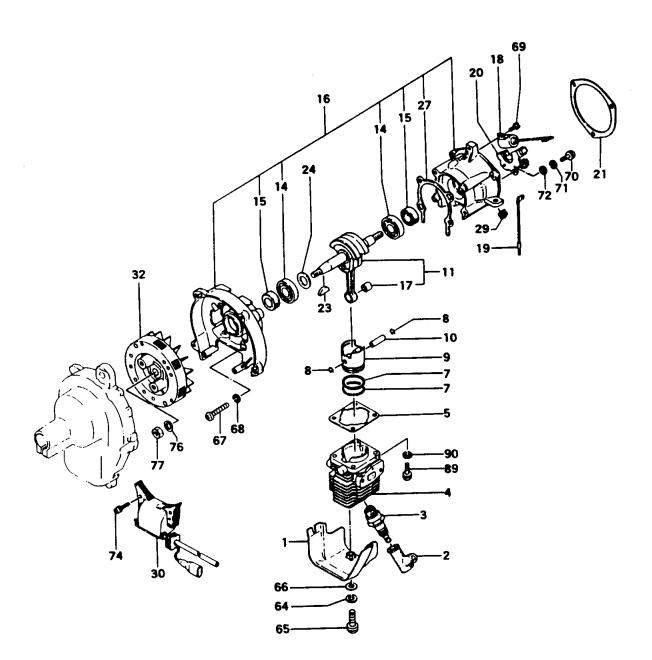
Parts Catalog

Trimmer/Brushcutter

Model: TBC-162

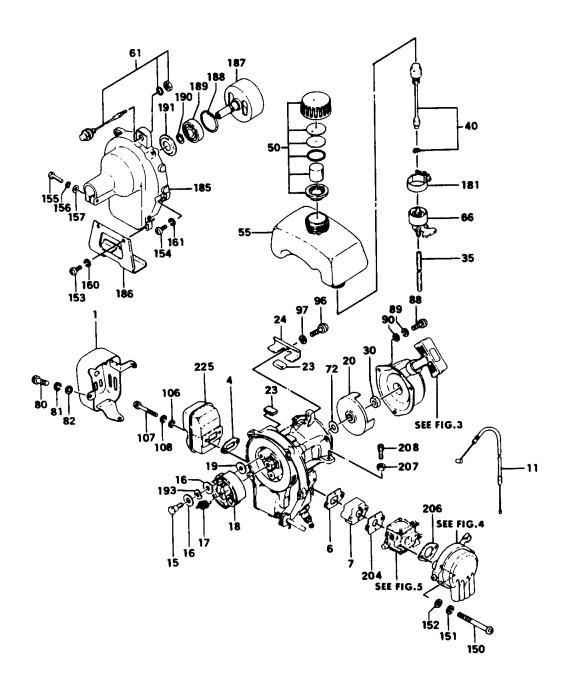
Units Prior To Serial No. C072005

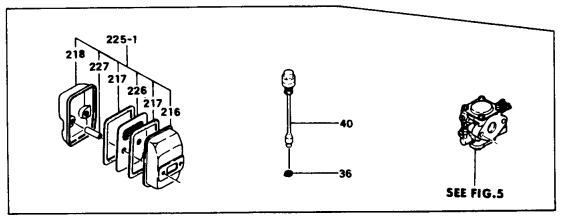
FIG.1 ENGINE



REF	NER PARTE	PARTIANE	SERVA NER REMARKS
1-001 1-002 1-003 1-004 1-005 1-007	016-06000-800 157-04000-900 018-00502-200 002-08020-200	CYLINDER SHROUD COMP. SPARK PLUG CAP ASS'Y SPARK PLUG BM6A CYLINDER CYLINDER GASKET	
1-008 1-009 1-010 1-011 1-014 1-015	999-61600-100	PISTON	
1-016 1-017 1-018 1-018 1-019 1-019	999-62071-127 177-20746-800 177-21501-800 173-00601-800	CRANK CASE ASS'Y NEEDLE BEARING F-79 CONDENSER COMP. CONDENSER COMP. PRIMARY CORD COMP., B140M PRIMARY CORD COMP.	1
1-019 1-020 1-020 1-021 1-021 1-023	160-20712-900 160-21501-900 810-06000-200	PRIMARY CORD COMP., Y145M CONTACT BREAKER B ASS'Y CONTACT BREAKER B ASS'Y RECOIL STARTER GASKET RECOIL STARTER GASKET WOOD-RUFF KEY 3X13X4.5	B201533- -A009849 A009850- -A164683 A164684-
1-024 1-024 1-024 1-024 1-027 1-027	330-00200-230 330-00200-240	GEAR SHAFT SHIM 0.15 GEAR SHAFT SHIM 0.20 GEAR SHAFT SHIM 0.30 CRANK CASE GASKET	V V V V V V V V V V V V V V V V V V V
1-029 1-030 1-030 1-032 1-032 1-064	167-20745-800 167-21501-800 155-20745-801	PRIMARY CORD GROWMET IGNITION COIL COMP. IGNITION COIL COMP. MAGNETO ROTOR COMP MAGNETO ROTOR COMP. S. WASHER 5	1 R - 823299 823300- 1 R - B083603 1 B083604-
1-065 1-066 1-067 1-068 1-069 1-070	990-11050-161	SCREW 5X16 SMALL WASHER 5 SCREW 5X30 S.WASHER 5 SCREW 4X8	1 1 4 4 1 1
1-071 1-072 1-074 1-074 1-076 1-077	992-10040-012 992-00040-011 990-11040-181 994-16040-226 065-00000-200	S. WASHER 4 Small Washer 4	
1-077 1-089 1-090		NUT 7 (L. H. THREAD) SCREW 5X16	

FIG.2 ENGINE COMPONENTS

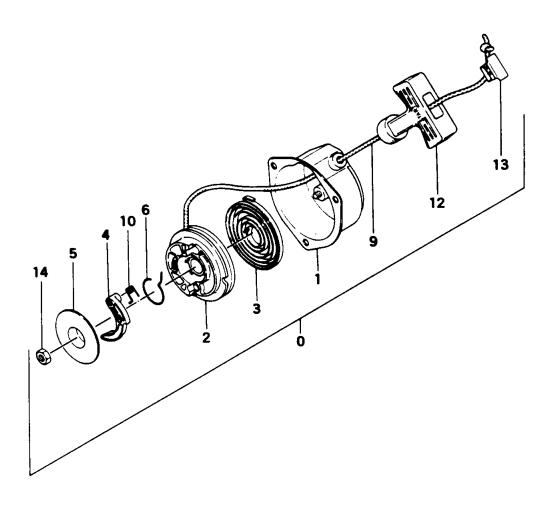




REF. NER PARTER	PARMANE	SERIALIER REMARKS
2-001 738-06000-800 2-001 738-06000-801 2-004 737-06100-210	MUFFLER PROTECTOR COMP. MUFFLER PROTECTOR COMP. MUFFLER GASKET INLET MANIFOLD GASKET	1 R - 897799 897800- 1 R - A164683 1 R -B201532
2-011 885-0602R-800 2-015 357-00601-200 2-016 358-02103-200	THROTTLE WIRE ASS'Y THROTTLE WIRE COMP. STEP BOLT	1 N B201533- 1 N -A258811 4 N A258812-
2-018 2-019 2-020 2-020 2-020 2-020 2-020 2-020 2-020 2-020 2-020 2-020 2-020 2-020 2-020 2-020 2-020 2-020 2-020 2-020 2-020	CLUTCH SPRING CLUTCH SHOE COMP. CLUTCH WASHER B STARTER PULLEY STARTER PULLEY FUEL TANK CUSHION RUBBER	1 2 2 1 R -B083603 B083604 -
2-030 991-16080-003 2-035 700-03005-062 2-036 680-04019-210 2-040 598-06020-900		1 1 1 1 1 1 1 1 1 1 1 1 1 1 1 1 1 1 1
2-061 170-00750-801	TANK	1 R - 851299 1 R - A234724 1 A234725- 1 R - 920099 920100-
	S. VASHER 4 VASHER 4	1 2 M 2 2 2 2 3 3
2-096 990-11050-121 2-096 990-11050-141 2-097 992-10050-012	SMALL WASHER 5 SCREW 5X12 SCREW 5X14	3 3 1 1 1 1 2
2-107 2-107 2-107 2-107 2-108 2-150	SCREW 5X45 SCREW 5X42 S.WASHER 5 SCREW 5X60/S	2 N -A234724 2 N -B201532 2 N B201533- 2 -B201532 2 N B201533-
2-153 990-11050-121 2-154 990-11050-161 2-155 990-21050-206	SHALL WASHER 5 SCREW 5X12	2 2 2 2 4 1 1 R -A297650 A297651 -
2-156 2-156 2-156 2-157 2-160 2-161 2-161 2-181 992-10050-012 992-10050-012 992-10050-012 992-10050-012	S. WASHER 5 SMALL WASHER 5 S. WASHER 5 S. WASHER 5	1 N 1 1 1 2 4 1
2-185 2-185 112-06020-200 112-06020-202 2-186 740-08000-200	FAN CASE	1 R - 799199 1 799200-

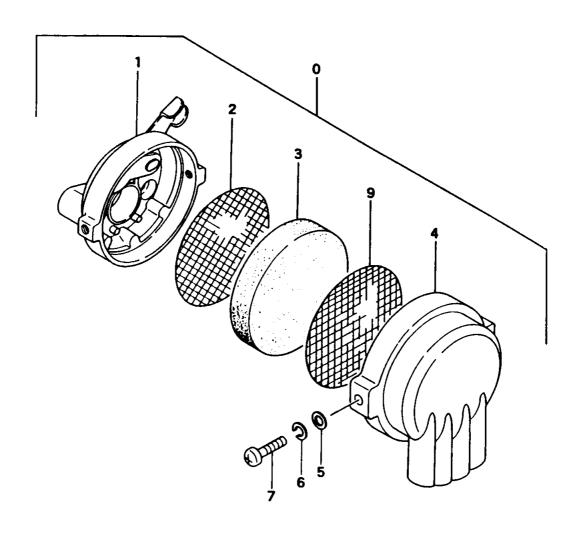
REF. HER PARTER	PAZNAME	ST SERVANDE REMARKS
2-186 941-06000-200 2-187 289-06020-800	STAND CLUTCH SHAFT COMP. CLUTCH SHAFT COMP.	1 1 R -A038186 1 A038187-
2-189 999-61620-10 2-190 993-50012-00 2-191 801-06020-20 2-193 992-04080-03	STOP RING C-32 IN BALL BEARING #6201ZZ. 32MM/OD STOP RING C-12 EX STEP WASHER WAVE WASHER 8 WAVE WASHER 8	1 1 1 1 1 1 2 M 258812-
2-206 431-06020-20 2-207 991-01060-01 2-208 894-01401-20 2-216 716-0602B-20	CARBURETOR GASKET CLEANER GASKET NUT 6 OUTER RECEIVER NUFFLER BODY A MUFFLER COUPLING GASKET	1
2-225.1 706-0602B-90 2-225 706-06000-80 2-226 722-0602B-80	MUFFLER BODY B NUFFLER ASS'Y W/ARRESTER NUFFLER COMP. NUFFLER PARTITION PLATE COMP. NUFFLER COLLAR	1 D B201533- -B201532 1 B201533- 1 D B201533- 2 D B201533-

FIG.3 RECOIL STARTER



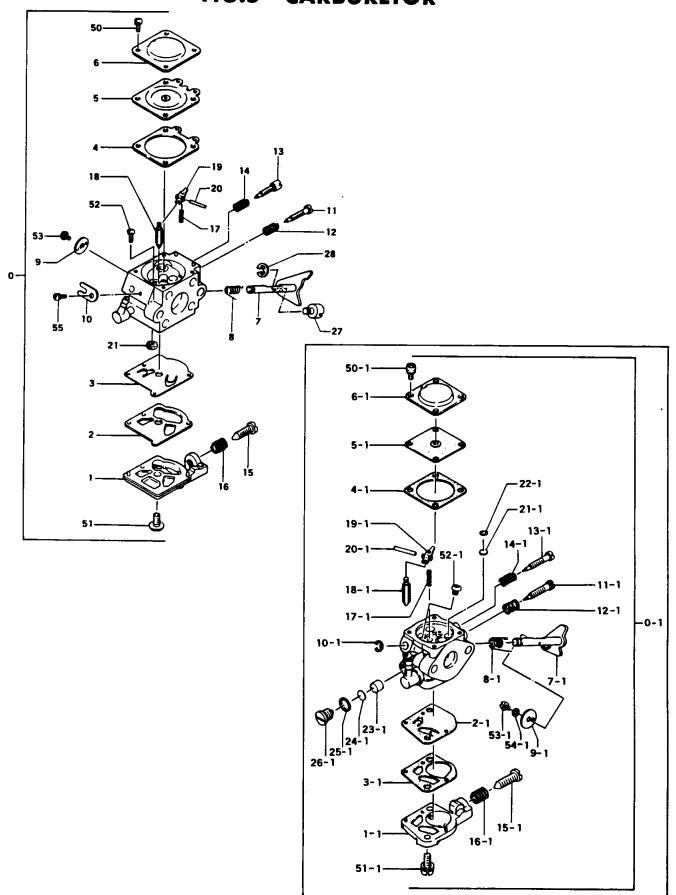
REF	NBR PARTER	PARTIAME	St. SER	ANER REMARKS
3-000		RECOIL STARTER BODY ASSY	1 R -B083603	
3-000		RECOIL STARTER BODY ASSY RECOIL STARTER BODY COMP.	1 B083604-	
3-001		RECOIL STARTER BODY COMP.	1 B083604	.
3-001		STARTER ROPE REEL	II N BOOSOOT	
3-002		STARTER ROPE REEL	i "	
3-003	779-06000-200	RECOIL SPRING		
3-004	788-06000-200		1 R -B083603	į į
3-004	788-06000-210		1 B083604	-
3-005	837-06000-200	FRICTION PLATE	1 I -B083603	
3-005		FRICTION PLATE	1 B083604	-
3-006	836-06000-200	FRICTION SPRING	11	
3-009	783-06000-200	ROPE		
3-010	832-01500-200		lilul	
3-010	832-06000-200		1 N B083604	
3-012		STARTER HANDLE	11	i
3-013	815-06000-200	STARTER HANDLE METAL	1 N	1
3-013	835-05004-200			
3-014	991-01050-013	NUT 5	1	

FIG.4 AIR CLEANER



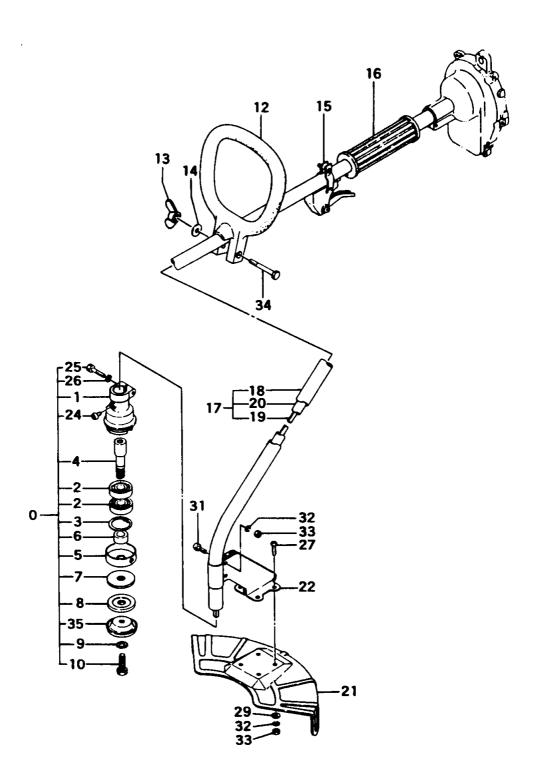
REF	NER PARTER	PARHAME	/\$	SERIAME	REMARKS
4-000		AIR CLEANER ASS'Y	1 8	-A137827	
4-000		AIR CREANER ASS'Y CLEANER BODY COMP.	1 2	A137828- -A137827	
4-001		CLEANER BODY COMP.	[:[:	A137828-	
4-002		CLEANER HOLDER	i R	-A137827	
4-002	426-0602R-200	CLEANER HOLDER]1	A137828-	
4-003	446-00700-220	CLEANER ELEMENT			
4-004	424-00731-200		lile	-B201532	
4-004	424-00731-201		li!"	B201533-	
4-005	992-01040-011	WASHER 4	2		
4-006	992-10040-012	S. VASHER 4	2 4		
4-007	994-15040-101	SCREW 4X10/PS	2 H		
1		665511 4716			
4-007	990-11040-101	-	2	1	
4-009	426-00700-210	CLEANER HOLDER			

FIG.5 CARBURETOR



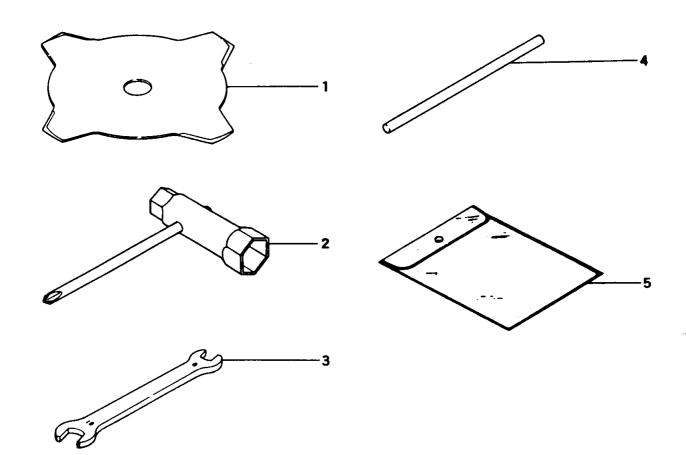
REF	NER PARTIER	PARTIAME	SE SERVANDER REMARKS
5-000,1 5-000,1 5-000 5-001,1	455-21400-900 455-21401-900 455-25006-900 575-21400-200 577-21400-200 576-21400-200	CARBURETOR ASS'Y CARBURETOR ASS'Y CARBURETOR ASS'Y PUMP BODY PUMP GASKET PUMP DIAPHRAGH	1 R - 968999 -A137827 1 N A137828-
5-007.1	464-21400-800	DIAPHRAGN GASKET DIAPHRAGN COMP. DIAPHRAGN COVER THROTTLE SHAFT COMP. THROTTLE SPRING THROTTLE VALVE	
5-012.1 5-013.1	460-21400-200 485-21400-200 461-21400-200 623-21400-200	STOP RING HIGH ADJUST SCREW HIGH ADJUST SPRING SLOW ADJUST SCREW LOW ADJUST SPRING IDLE ADJUST SCREW	
5-018,1 5-019,1 5-020,1	477-21400-200	NEEDLE VALVE	
5-023,1 5-024,1 5-025,1 5-026,1	558-21400-200 502-21400-200 584-21400-200 525-21400-200 537-21400-200 994-34030-080	FILTER SCREEN GASKET PLUG	
5-052.1	994-34040-100 990-10030-040 990-00023-055 992-10023-042 575-25006-200 577-25006-200	SCREW 3X4 R.H SCREW 2.3X5	
5-003 5-004 5-005 5-006 5-007 5-008	576-25006-200 475-25001-200 474-25001-800 476-25006-200 464-25006-800 486-25006-200	1	
5-009 5-010 5-011 5-012 5-013 5-014	557-25008-200 460-25006-200 485-25003-200 461-25006-200	THROTTLE VALVE THROTTLE SHAFT CLIP HIGH ADJUST SCREV HIGH ADJUST SPRING LOW ADJUST SCREV HIGH/LOW ADJUST SPRING	
5-015 5-016 5-017 5-018 5-019 5-020	463-25006-200 477-25003-200	NEEDLE VALVE VALVE HINGE	
5-021 5-027 5-028 5-050 5-050 5-051	578-25006-200 539-25006-200 489-25006-200 548-25001-200 548-25014-200 514-25001-200	SWIVEL STOP RING SET SCREW SET SCREW	1 1 1 4 H 4 1 1 1 1 1 1 1 1 1 1 1 1 1 1
5-052 5-053 5-055 5-055			

FIG.6 DRIVE SHAFT & HANDLE



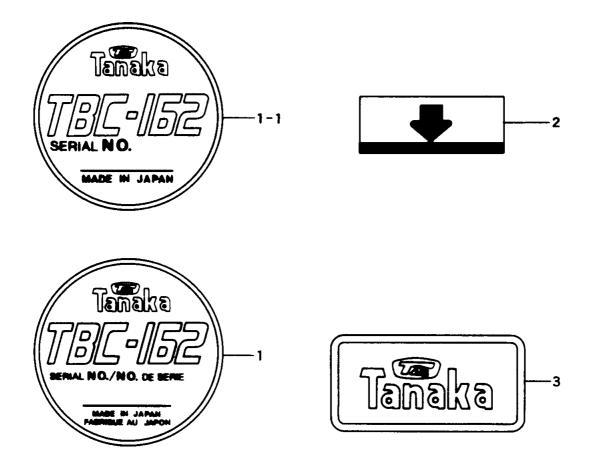
_	18		/// / //
REF	NER PARTIER	PARTHAME	SERVER REMARKS
6-000 6-001 6-002 6-003 6-004 6-005	300-33700-900 300-33700-201 999-61620-101 993-51032-002 304-33700-200	CUTTER CASE ASS'Y CUTTER CASE BALL BEARING #6201ZZ, 32MM/OD STOP RING C-32 IN	
6-006 6-007 6-008 6-009 6-010 6-012	310-33700-200 311-33700-200 992-29080-000	CUTTER SHAFT SPACER CUTTER HOLDER CUTTER HOLDER CAP TOOTHED LOCK WASHER 8 L/H BOLT 8/L.H THREAD HANDLE	2 1 1 1 1 1 1 1 1 1 1 1 1 1 1 1 1 1 1 1
6-012 6-013 6-014 6-015 6-015 6-016	870-33700-910	VING NUT 6 CLUTCH VASHER B THROTTLE LEVER ASS'Y THROTTLE LEVER ASS'Y	1
6-016 6-017 6-018 6-019 6-020 6-021	341-33700-200 344-33700-200	DRIVE SHAFT PIPE ASS'Y DRIVE SHAFT PIPE FLEXIBLE SHAFT FLEXIBLE LINER COMP.	1 N 851300- C003101- 1 1 -B221232
6-021 6-022 6-022 6-022 6-024 6-025	442-33700-210	SAFETY GUARD BRACKET (ORANGE) SAFETY GUARD BRACKET ORANGE SAFETY GUARD BRACKET ORANGE SCREW 5X8	1 N B221233- -B038795 1 N -B221232 1 P B221233-
6-026 6-027 6-027 6-029 6-031 6-032	992-10050-012 990-11050-121 990-11050-151 990-11050-011 990-11050-121 992-10050-012	SCREV 5X12 SCREV 5X15 VASHER 5 SCREV 5X12	1 4 4 N B221232 B221233- 4 2 6
6-033 6-034 6-035	991-01050-011 990-21060-501 316-33410-200		6 1 1 N 780400-

FIG.7 TOOLS & OPTIONAL PARTS



RE	NER PARNER		PARNAME	Þ	SERIANE	2 REMARKS
7-001 7-001 7-002 7-003 7-004 7-005	802-33701-200	HANDLE 6X100	200	li l	-A164683 A164684-	

FIG.8 MARKS



REF. NER PARTIER PARTIANE	SERIA NER REMARKS
8-001.1 906-33751-200 NAME PLATE 8-001 906-33751-210 NAME PLATE 8-002 923-33700-200 LEVEL MARK 8-003 929-33701-200 SYMBOL MARK	1 N -C003100 C003101-